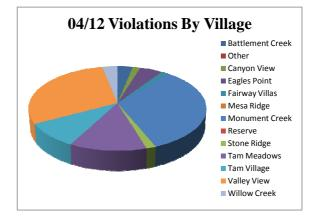
## **Report Period:** April 2012

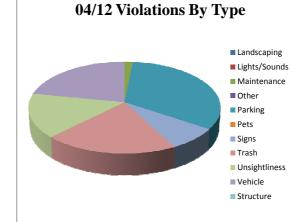
## Violations YTD 194 Violations This Mo.

64

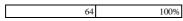
	Monthly Violations By Village	% of Total Violations
Battlement Creek	2	3%
Other	0	0%
Canyon View	1	2%
Eagles Point	3	5%
Fairway Villas	1	2%
Mesa Ridge	0	0%
Monument Creek	21	33%
Reserve	0	0%
Stone Ridge	1	2%
Tam Meadows	8	13%
Tam Village	6	9%
Valley View	19	30%
Willow Creek	2	3%

**Covenant Protection Violation Report** Report Prepared By: Keith Lammey Apr-12





	Monthly Violations By Type	% of Total Violations
Landscaping	0	0%
Lights/Sounds	0	0%
Maintenance	1	2%
Other	0	0%
Parking	21	33%
Pets	0	0%
Signs	5	8%
Trash	13	20%
Unsightliness	10	16%
Vehicle	14	22%
Structure	0	0%



64

100%

	2011	2012
January	88	38
Feb	68	44
Mar	57	48
Apr	52	64
May	187	
Jun	115	
Jul	106	
Aug	66	
Sept	71	
Oct	85	
Nov	42	
December	48	
	985	194

