Report Period: April 2011

## Covenant Protection Violation Report Report Prepared By: Keith Lammey Apr-11

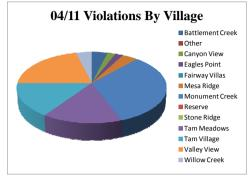
Violations YTD 265 Violations This Mo. 52

January February March April May

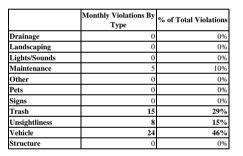
June

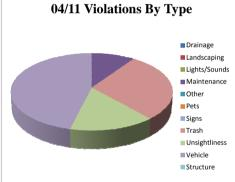
July August September October November December

	Monthly Violations By Village	% of Total Violations
Battlement Creek	2	4%
Other Canyon View Eagles Point Fairway Villas Mesa Ridge	0	0% 2% 2% 0% 4%
	1	
	1	
	0	
	2	
Monument Creek	17	33%
Reserve Stone Ridge Tam Meadows Tam Village Valley View	0	0% 0% 15% 15% 21%
	0	
	8	
	8	
	11	
Willow Creek	2	4%




52 100%





2010

2011



2010	2011	200
65	88	160
105	68	140
63	57	120
83	52	100
86		80
186		60 +
114		40 +
175		20
166		
46		and reach and areth spill start range with anot about the
57		Jenner's press
39		Covenant Violations by Month 2010 to 2011
		Covenant visiations by Wolten 2010 to 2011
1185	265	